ES ACCESSORI





CM-701



CM-721 (Show with optional lift cover)

CM-700

PULL STATIONS

FEATURES

- AVAILABLE IN BLUE OR YELLOW
- ENGLISH, FRENCH AND SPANISH **VERSIONS**
- CONVENIENT WIRING TERMINAL
- AVAILABLE WITH N/O, N/C OR BOTH N/O AND N/C SWITCHES, 1 A @ 30V DC
- STANDARD SINGLE GANG MOUNT
- OPTIONAL BUILT-IN 85 dB LOCAL ALARM SOUNDER FOR CM-701
- OPTIONAL GLASS BREAK RODS
- OPTIONAL CLEAR LIFT COVER
- IDEAL FOR USE WITH MAGNETIC LOCKS IN ACCESS CONTROL APPLICATIONS

DESCRIPTION

Camden Door Controls, CM-700 Series pull stations meet the stringent demands of emergency pull station controls. They are designed for single gang mounting and protrude only 3/4" from the wall. They are easily reset with a small screwdriver. Available in blue or yellow, they are an ideal solution for varied pull station requirements.

APPLICATION

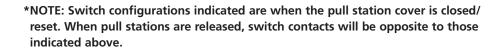
Camden Door Controls, CM-700 series pull stations are the ideal solution wherever an emergency release is required. Applications include Door Release and on emergency exit doors. Not rated for fire alarm applications.

ARCHITECTS/ENGINEERS SPECIFICATIONS

All pull stations on the site /complex shall be single action. Units shall be constructed of extruded aluminum. Pulling the handle shall initiate immediate operation of the attached circuitry. All manual pull stations shall be installed as per the specific requirements outlined in the UL/ULC codes, as well as all other applicable national or local codes.



ORDERING INFORMATION			
MODEL	MODEL	MODEL	DESCRIPTION
BLUE PULL STATIONS*			
1 X N/C*	2 X N/C*	1 N/O + 1 N/C*	k
CM-701	CM-702	CM-703	PULL FOR DOOR RELEASE
CM-701SO			WITH LOCAL ALARM SOUNDER
YELLOW PULL 1 X N/C* CM-721	2 X N/C*		PULL IN CASE OF EMERGENCY
CIVI 721	CIVI 722		TOLE IN CASE OF EINERGENCE
LIFT COVER/BREAK RODS			
CM-XXX-PC			CLEAR LIFT COVER ADD
CM-700GL			PLASTIC GLASS-BREAK RODS



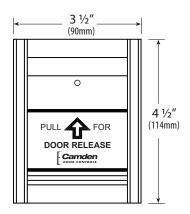
FOR FACEPLATE GRAPHIC LABELS, ADD:

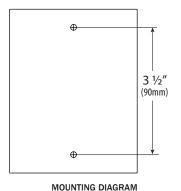
'PULL IN CASE OF EMERGENCY'

'PULL IN CASE OF EMERGENCY/

TIRER EN CAS D'URGENCE'

/SP: 'JALE EN CASO DE EMERGENCIA' /EA: 'PULL FOR EMERGENCY ASSISTANCE' /EDR: 'PULL FOR EMERGENCY DOOR RELEASE'





31/2" (90mm) 4 1/2" (114mm)

